RESEARCH ON THE ASSORTMENT OF THE TIMBER HARVESTED IN THE FOREST DISTRICT OF ANINA IN 2014

CHIS LI I.^{1*}, BERCEA I.², CÂNTAR I.³, CIONTU C.³, SIMON-CERNESCU N.³

 1 – University of Agricultural Sciences and Veterinary Medicine of Banat "King Mihai I of Romania" of Timi oara, Faculty of Horticulture and Forestry
 2 – University of Craiova, Faculty of Agronomy
 3 – "Marin Dr cea "National Institute for Research and Development in Forestry *chisalita_ion@yahoo.com

Key words: indutrial assortments, forest harvesting, timber

ABSTRACT

The paper addresses a topical issue in the analysis and comparison of results from forest harvesting in 4 lots within the Forest Distict of Anina, by methods of calculation and final measurement result in the warehouse. The research was conducted in the Forest District of Anina in the timber harvesting areas operated by logging services in 4 lots in 2014. After presenting the need, goals and objectives, the paper focuses on the research methods used and the procedure related to the determination of the industrial assortments though different methods, whose outcomes are then compared.

INTRODUCTION

The Rationale of the curent paper - "Research on the assortment of timber harvested in the Forest District of Anina in 2014" lies in the constant need that arises in research for mapping the industry, in the estimation methods used in the evaluation of timber in the forest design process with the result of the measured timber.

The calculation methods used to estimate the operated timber should mirror as faithfully and objectively the reality given through comparison with the measured timber process of logging.

The aim of such research is to substantiate and improve the methodology for calculating primary assortments of raw wood, obtained on the primary platform and representing the first reporting in SUMAL, and industrial assortments, the end product of forestry activities, based on the volume estimated in the stocking and marking report.

With a view to achieving the aim and meeting the requirements of the research topic, the following objectives are listed:

- Estimation of exploitable and exploited timber by algorithms resulting from the mainstream literature and the experience in production, so as to be applied in all cases and to all species.
- Estimation of industrial assortments by calculations methods used during the centralized economy period to establish the standing timber volume required to achieve the technical inventory assortments used in industrial wood processing mills in the national economy mentioned above.
- Comparison of methods of estimation, and comparison of these methods and the harvested timber volume.
- Last but not least, interpretation of the results between estimation and measurement in the logging process.

MATERIALS AND RESARCH METHODS

Research was conducted in the Forest District of Anina in the harvesting areas operated by *contract for services* in 2014, divided into the following lots: 514; 530; 589; 595.

The timber harvest in these lots includes the main species in the territory of the Forest District of Anina: BR, MO, FA, PAM, FR, JU, TE, PAC, PLT, CA, classified by diameter and quality level.

The following research methods were used:

- Experiment based on the template in the stocking and marking report which was used to verify the estimation of the timber volume resulting from logging. Finally, the estimated values were compared to the measured timber volumes as recorded in the technical and economic documentation of the forest district.
- Reasoning based on the data analysis, reaching well-grounded conclusions on the management of timber during its harvesting through contract for services.

Research on the assortment of the timber harvested in 2014 the Forest District of Anina aimed at comparing the results concerning the industrial assortments, using the following methods: experimental formulas, estimated through production tables, measured.

As regards the **determination of the industrial assortments by experimental formulas**, this calculation methodology has been envisaged and used for determining the volume of standing timber so as to achieve the technical stocks necessary for industrial assortments as a resource in the cold season, of a large wood processing mills during the centralized economy period.

Nowadays, based on these formulas, industrial assortments can be determined, and as far as production planning and organization, and echnical and economic analyses are concerned, they are still valid.

The formulas, using data from the stock and marking report, are specific to each assortment, by groups of species, as shown below:

I. Coniferous trees

- 1. Veneer wood FE + FT 5 % (G₁+ G₂)
- 2. Lumber
- $(G_1 + G_2 + G_3) (FE + FT)$
- 3. Minecraft wood
- 2/3 M₁ + ½ M₂ 4. Pulpwood
- $^{4.}$ Pulpwood $^{1/2}$ M₂ + 70 % Lf
- 5. Round timber
- S 6. Firewood 30 % Lf + branches

II. Beech

Dac 100 $\frac{G2}{G1+G2}$ 51 % => 1. Esthetic veneer wood FE = 7 % (G₁ + G₂) 2. Technical veneer wood FT = 25 % (G₁ + G₂) 3. Lumber = G₁ + G₂ + M₁ + ½ M₂ - (FE + FT) 4. CR wood= ½ M₂ + M₃ 5. Pulpwood = S + 50 % Lf 6. Fibreboard = 30 % Lf 7. Lf = 20 % Lf + branches

If 100
$$\frac{G2}{G1+G2}$$
 = 30-50 % =>
1. FE = 5 % (G₁ + G₂)
2. FT = 20% (G₁ + G₂)
3. Lumber = G₁ + G₂ + M₁ + ½ M₂ - (FE + FT)
4. CR = ½ M₂ + M₃
5. Pulpwood = S + 50 % Lf
6. Fibreboard = 30 % Lf
7. Lf = 20 % Lf + branches
If $\frac{G2}{G2}$ 30 % =>

If
$$\frac{1}{G1+G2}$$
 30 %

- $1.FE = 3\% (G_1 + G_2)$
- 2. $FT = 18 \% (G_1 + G_2)$
- 3. Lumber = $\dot{G}_1 + G_2 + M_1 + \frac{1}{2}M_2 (FE + FT)$
- 4. CR wood = $\frac{1}{2}$ M₂ + M₃
- 5. Pulpwood = S + 50 % Lf
- 6. Fibreboard = 30 % Lf
- 7. Lf = 20 % Lf + branches

III. Oak

- 1. $FE = 20 \% (G_1 + G_2)$
- 2. $C = G_1 + G_2 + M_1 + \frac{1}{2} M_2 FE$
- 3. CR wood= $\frac{1}{2}$ M₂ + M₃
- 4. Tannin wood (except Turkey oak) = 25 % Lf
- 5. Lf = 75 % Lf + branches

IV. Softwood and hardwood

- 1. $FE = 5 \% (G_1 + G_2)$
- 2. $Ft = 16 \% (G_1 + G_2)$
- 3. $G_1 + G_2 + M_1 + \frac{1}{2}M_2 (FE + FT)$
- 4. $CR = \frac{1}{2}M_2 + M_3$
- 5. Pulpwood = S + 50 % Lf
- 6. Boards = 30 % Lf
- 7. Lf = 20 % Lf + branches

Note:

- The amounts resulting from the calculation are correlated with the value of technological consumption (2% deciduous trees and 3% coniferous trees).
- Logs are partitioned into three categories (C₁ > 40 C₂ 24-40, C₃ 20-24 for decidous trees, C₁ >34, C₂ 24-34, C₃ 20-24 for coniferous trees) depending on the percentage of participation of the dimensional wood, G1, G2, M1, or G1, G2, G3, respectively, which it generates.

To estimate the volume of industrial assortments by tables of production, in the case of lumber the trees that were assigned by quality levels according to the proportion of working wood (I, II, III, IV) are taken into consideration, and in the case of veneer wood only high quality trees belonging to subclasses IA, IIA and IIIA are

considered (unfortunately in the Forest District of Anina the inventory did not include such subclasses).

> the unit volume (v_u) is taken over from unit volumes by diameter categories (a.p.v.).

➤ the indices of industrial sorting (vsin) are taken over from the tables in "Metode i tabele dendrometrice" ("Dendrometrical Methods and Tables") by V. Giurgiu, I. Decei, D. Dr ghicioiu, Bucure ti: Ceres, 2004 (Tables 5.17, 5.18, 5.19, 5.20).

> the volume of industrial assortment (vsin) is calculated based on the following formula:

 $vsin = 0,01psinv_t$ vsin - volume of industrial assortment $psinv_t$ - percentage of industrial assortment v_t -total volume

> In the case of superior assortments of trees belonging to subclasses IA, IIA, IIIA, the difference between the lumber percentage and veneer wood concern the IA, IIA, IIIA trees, thus, calculating the lumber amount in this category.

In the case of species for which industrial sorting tables were not drawn up, as well as in the case of assortments other than resonance wood, veneer wood (lumber, pulpwood, rural construction, etc.) which are not discussed in "Metode i tabele dendrometrice" ("Dendrometrical Methods and Tables") by V. Giurgiu, I. Decei, D. Dr ghicioiu, Bucure ti: Ceres, 2004, "Biometria arborilor i arboretelor din România " ("Biometrics of trees and stands in Romania") by V. Giurgiu, I. Decei, S. Arm escu, Bucure ti: Ceres, 1972, Chapter "Calculul volumului pe sortimente industriale la arborete" ("Calculation of the volume of volume industrial assortments in stands") using dimensional sorting tables ia a valuable reference book.

The measured industrial assortments are those resulting from timber harvesting in the targeted lots - warehouse of the Forest District of Anina.

FINDINGS AND INTERPRETATION

The results obtained by measuring the timber harvested and marketed by the Forest District of Anina with reference to the production in 2014 and the estimated volume of primary and industrial assortments using different methods lead to the following conclusions.

The stocking and marking of high quality trees do not reflect the subclasses IA spruce, IA and IIA sycamore and IA, IIA, IIIA beech in the production phase, contrary to the specifications of the technical norms for timber evaluation and sale. Accordingly, the methodology for estimating industrial assortments of raw materials of the veneer wood type is inadequate, and the results are inconclusive.

The value of timber in relation to the production of 2014 based on "contract of service" at the Forest District of Anina is smaller than the estimated value a.p.v. of 207 m3 (estimated 2771 m3 - 2564 m3 capitalized), representing 9% above the specifications (Figure 1).

Analele Universit i din Craiova, seria Agricultur - Montanologie - Cadastru (Annals of the University of Craiova - Agriculture, Montanology, Cadastre Series) Vol. XLV 2015

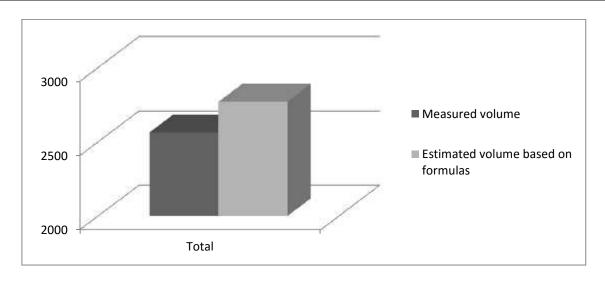
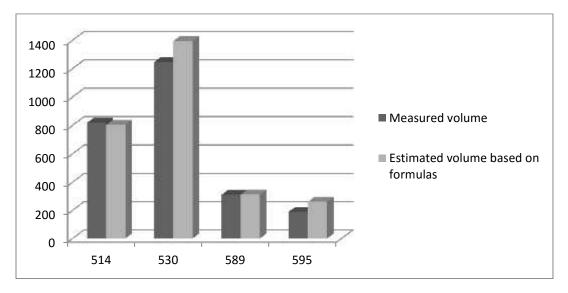
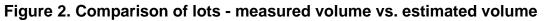


Figure 1. Timber production in 2014

The extra timber in Lots 514 and 589 is insignificant compared with the operating losses in Lots 530 and 595, the final difference being of approx. 207 m3 (Figure 2).





With respect to the sorting of wood in industrial assortments on delivery (veneer wood, lumber, fiberboard, pulpwood and firewood) compared with estimates of timber in relation to the production of 2014 based on "contract of service", the total volume is the following:

- Veneer wood, lumber and pulpwood are degraded in favour of inferior varieties (fibreboard and firewood).
- The estimated volume of veneer wood is of 34 m3, whereas after exploitation the volume is of 146 m3, representing only 43% (Figure 3).
- The estimated volume of lumber is of 1,537 m 3, whereas the obtained volume is of 1,210 m3, representing 79% (Figure 5).

Analele Universitati din Craiova, seria Agricultura – Montanologie – Cadastru (Annals of the University of Craiova - Agriculture, Montanology, Cadastre Series) Vol. XLV 2015

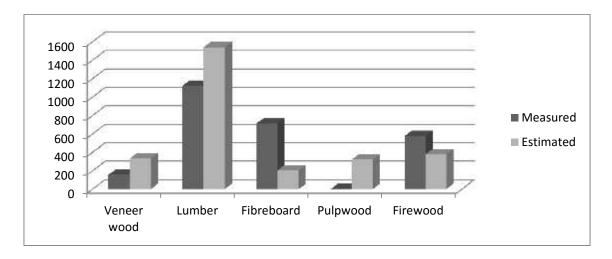


Figure 3. Comparison - measured timber volumes vs. estimated volumes by assortments

• This decreasing trend in production and delivery - veneer wood and saw lumber (superior) to inferior wood (fibreboard and firewood) is maintained in all lots exploited based on contract of service in 2014 (Figures 4, 5, 6, 7).

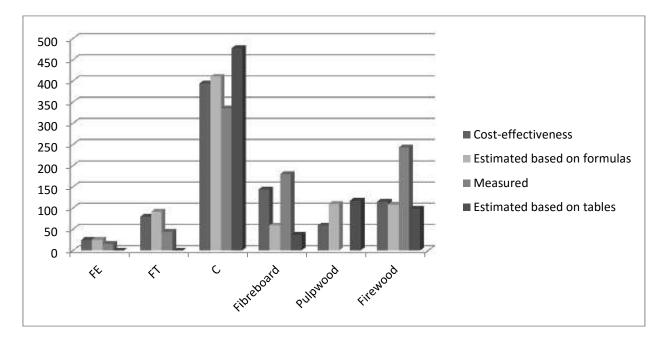


Figure 4. Comparison of volumes of industrial assortments in Lot 514

Analele Universitati i din Craiova, seria Agricultura - Montanologie - Cadastru (Annals of the University of Craiova - Agriculture, Montanology, Cadastre Series) Vol. XLV 2015

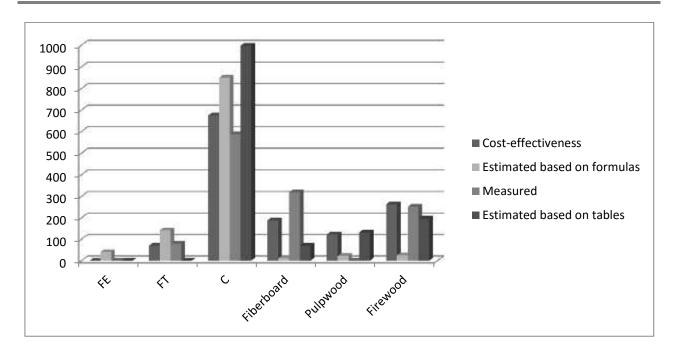


Figure 5. Comparison of volumes of industrial assortments in Lot 530

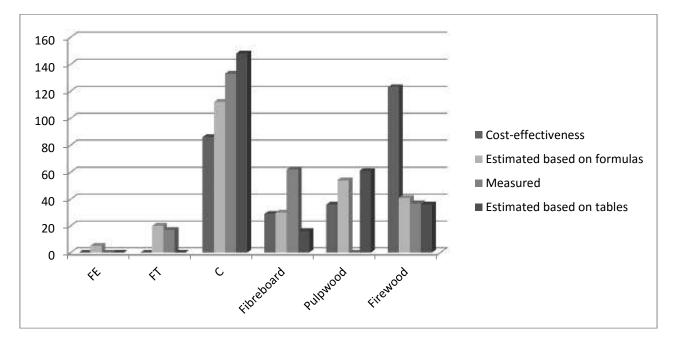


Figure 6. Comparison of volumes of industrial assortments in Lot 589

Analele Universit i din Craiova, seria Agricultur - Montanologie - Cadastru (Annals of the University of Craiova - Agriculture, Montanology, Cadastre Series) Vol. XLV 2015

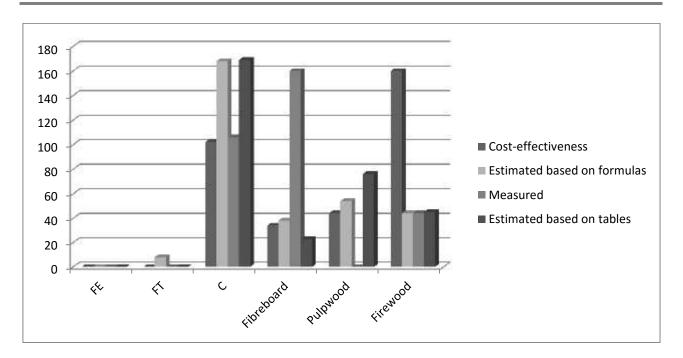


Figure 7. Comparison of volumes of industrial assortments in Lot 595

For all lots saw logs from all categories (C1, C2, C3) is estimated, and on delivery, some Lots (530 and 589) only from category C1 and C3 log; the middle category C2 (D = 24-40) is downgraded to category C3 (D = 20-24). This fact led to the decrease in timber cost-effectiveness by low-priced sale.

CONCLUSIONS

It is imperative to classify trees by quality subclasses: IA; IIA; IIIA, in all situations that require this and in compliance with the legislation in force.

It is mandatory for every harvesting plot to estimate the results, similarly to the estimation of timber volume of a.p.v., which is compared to the marketed volume. This is the net volume (marketabl) calculated in exploitable timber structure. The result must not be compared to the gross volume of a.p.v.!

To calculate the cost-effectiveness of a lots, it is necessary to relate the stocking and marking report to the volume of primary raw wood, as well as the volume of industrial assortments of raw wood,through the methods presented in the paper.

Based on the calculation of the cost-effectiveness of each lot, calculated in terms of industrial assortments of raw wood (veneer, lumber, fibreboard, pulpwood,firewood) market prices can be well defined:

- the initisl price of standing harvested timber set by economic agents, r de c tre agenții economici, forest suppliers
- performance indicators of teams operating under own management set by forest districts;
- quantitative and qualitative performance indicators set by the specifications for logging;
- last but not least, in all timber harvesting situations, the quantitative and qualitative laid down in the stocking and marking report, estimated by the methods presented in the paper, are the most important and reliable way of tracking timber management from a.p.v. to the quantitative and qualitative delivery of building lumber.

Technical standards in forestry that are required as soon as possible should include estimation methods regarding:

• timber structure;

- timber structure in raw wood assortments (thick round wood; thin round wood, stere wood, branch bundles).
- the timber structure in raw wood industrial assortments (verneer logs, saw logs, fibrewood, pulpwood, firewood, etc.).

BIBLIOGRAPHY

Bercea, **I.**, 2007: Cercet ri privind regenerarea arboretelor de gârni i cer din partea vestic a Podi ului Getic. (Research on the regeneration of Turkey and Turkey oak seed trees in the western part of the Getic Plateau). Doctoral Thesis. ,"Transilvania" University of Bra ov.

Chis li , I. 2011, Exploat ri forestiere (Forest ecosystems), Timi oara: Eurobit.

Chis liţ, **I.** 2011, *Tehnologii ecoproductive în exploat rile forestiere* (*Eco-productive Technologies in Forest Exploitation*), Timișoara: Eurobit.

Chis liţ, **I.** 2014, *Exploat ri forestiere*. Îndrumar de proiectare și organizare (Forest Exploitation. Handbook of design and organization), Eurostampa.

Ciubotaru, A., 1997, Sortarea i prelucrarea lemnului (Wood sorting and processing), Bra ov: Lux Libris;

Constantinescu, Gh., D nil , Gh., S m da u, G., 1981, Centre de sortare *şi preindustrializare a lemnulu*i (*Centres of wood sorting and pre-industrialization*), București: Ceres;

Giurgiu, V., Decei, I., Dr ghiciu, D., 2004, *Metode i tabele dendrometrice (Dendometrical methods and tables)*, Bucure ti: Ceres;

Niculescu Mariana, Nicolin Alma Lioara, Bercea Iulian, St nescu tefan, Niculescu Lauren iu, Nu Ilie Silvestru, 2013, *The corology, ecology and phytosociology of the woody plant communities of the Lapu nic Valley, part of the National Park Nerei-Beu ni a Gorges* <u>http://agronomie.administrativ.ucv.ro/aamc/index.php/aamc</u>

Niculescu Mariana, Bercea Iulian, Nicolin Alma Lioara, St nescu tefan, Nu Ilie Silvestru, Niculescu Lauren iu, Neag Ovidiu, 2013- Diversity, distribution and ecology of the dacian beech forests in the u ara Valley- part of the National Park Nerei-Beu ni a Gorges, <u>http://agronomie.administrativ.ucv.ro/aamc/index.php/aamc</u>

Giurgiu, V., Decei, I., Arm escu, S., 1972, *Biometria arborilor i arboretelor din România (Biometrics of trees and stands in Romania)*, Bucure ti: Ceres;

Pavelescu, M., 1972, Organizarea tehnic a exploat rilor forestiere (Technical organization of forest harvesting), București: Ceres;

Timofte, A., I., 2008, Îndrumar de lucr ri practice și de proiectare (Handbook of practical and design works), Cluj-Napoca: Academic Press;

*** R.N.P.Decision No. 341/01.07.1998, Consumuri tehnologice (Technological consumption);

*** 1955, *Manualul Inginerului Forestier (Guide of forestry engineer)*, vol. 83 – 86, Bucure ti: Editura Tehnic ;

*** 1989, Norme *și* normative de munc unificate în exploat rile forestiere (Unified labour norms and regulations for forest units), Bucure ti: CEL;

*** 2000, Norme tehnice pentru evaluarea volumului de lemn destinat comercializ rii (Technical norms for the evaluation of the marketable wood volume), Ministerul Apelor P durilor și Protecției Mediului;

*** 1972, *Tehnica amplas rii și recolt rii materialelor lemnoase (Techniques of timber sitting and harvesting)*, Institutul de Cercet ri Studii și Proiect ri Silvice București;

*** Amenajament Ocolul Silvic Anina (Management of the Forest District of Anina).