# EVOLUTION OF INFESTATIONS WITH LOOPERMOTH (GEOMETRIDAE) IN OAK FORESTS FROM ROMANIA

#### **AUTHORS:**

Neţoiu Constantin, Univ. Craiova Tomescu Romică, ICAS Bucureşti Vladescu Dumitru, RNP - Romsilva Aldea Dan Ioan, RNP - Romsilva Buzatu Andrei, ICAS Craiova

Keywords: Geometridae, Operophtera brumata, outbreaks, infestation.

# ABSTRACT

In the oak forests from Romania, the species of Geometridae develops regular outbreaks with decennal frequencies. This paper presents a historic of infestations on last 52 years (1960-2012) and analyzes the evolution trend of loopermoth populations in the last outbreak in Romania (2007-2010), depending by site conditions and forest stand characteristics. The mixed forests with common oak (*Quercus robur*) and sessile oak (*Quercus petrea*) as dominant species, placed on elevated plain, or on upper sides of the southern slopes, with ages over 80 years, shown favorable for developing ample outbreaks, with exponential growth rate of loopermoth populations.

# 1. INTRODUCTION

In deciduous forests of Romania, according with statistics from last six decades, the defoliating insects (Lepidoptera) have had the highest percentage, in terms of infested areas. From the group of defoliating insects, the infestations produced by *Tortrix viridana* L. represents 44%, Geometridae sp. 31,7%, *Lymntria dispar* L. 21.6% and other species 2,7% (*Malacosoma neustria* L., *Euproctis chrysorrhoea* L, *Thaumaetopoea processionea* L. etc).

Between the species of Geometridae, the most frequent, in orders of its importance, are *Operophtera brumata* L, *Erannis defoliaria* CI., *Erannis aurantiaria* Hb., *Erannis leucophaearia* Schiff., *Erannis marginaria* F., *Phigalia pedaria* F., *Alsophila aescularia* Schiff. şi *Colotois pennaria* L. All these species are polyphagous and produce partial or total defoliation, especialy, on trees of genus *Quercus* but also on trees of species accompanying like genus *Tilia*, *Carpinus, Corylus, Cornus, Prunus, Fagus* ş.a. (Dissescu, 1967).

Mostly, in oak forest of Romania, infestations produced by the species of Geometridae are associated in space and time with infestations produced by *Tortrix viridana*, with implications on the intensity of defoliation, that are produced very early in spring, specific to these two groups of species (Simionescu, 2012).

# 2. THE HISTORY OF THE INFESTATIONS

In Romania, the first outbreaks cited in literature have produced in the years 1931-1936. It followed another maximum in the year 1943 in the forests situated around Timisoara and between 1951-1955 are cited powerfull infestations in some forests in areas Suceava, lasi si Bucuresti (Arsenescu et al. 1966).

After the year 1960, when it was introduced national sistem for monitoring of forest insects, almost every decade, were recorded powerful infestations on 1-3 years period, depending on the climate of that period and the nature of control methods applied (Tomescu, Netoiu, 2006) (figure 1).

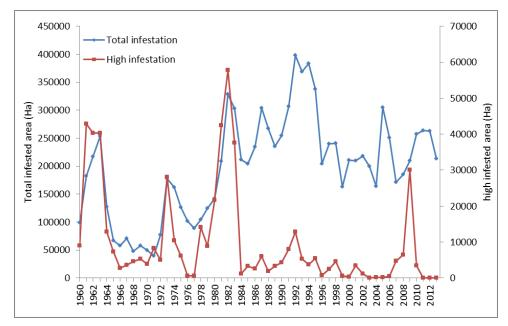


Figure 1. Evolution of surfaces infested with various species of Geometridae during 1960-2013 in Romania

Between 1961-1964, was recorded an outbreak which started in west of the country and it expanded to est (figure 2). It was affected the principal oak forests especially those with *Quercus robur* and *Quercus petraea* in composition.

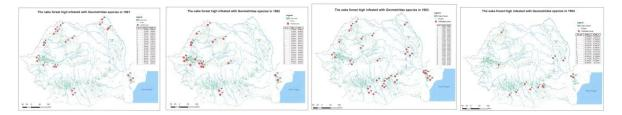


Figure 2. Spread of powerfull infestation with various species of Geometridae in the oak forests from Romania, the outbreak between 1961-1964

After approximatively 10 years, it was recorded another outbreak, lower than in the previous decade, both in amplitude and intensity (figure 3), which reached the maximul level in 1973 with approximatively 28100 hectares of powerfull infestations (Stefanescu et al., 1980).

Analele Universității din Craiova, seria Agricultură – Montanologie – Cadastru (Annals of the University of Craiova - Agriculture, Montanology, Cadastre Series) Vol. XLIV 2014

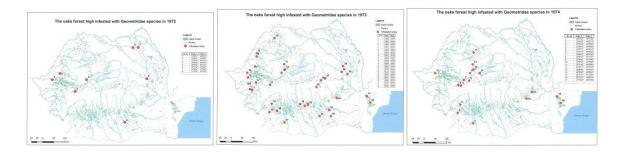


Figure 3. Spread of powerfull infestation with various species of Geometridae in the oak forests from Romania, the outbreak between 1972-1974

It followed a period of 7-8 years with isolated infestations that culminating in 1982 with powerfull infestations on approx. 58000 hectares, extended in oak forests from Carpathian hills of Muntenia (Wallachia) (Vâlcea, Argeş, Dâmboviţa, Prahova, Buzău) but also in Transylvania Plateau and Moldavian Plateau (Simionescu et al., 1992) (figure 4).



Figure 4. Spread of powerfull infestation with various species of Geometridae in the oak forests from Romania, the outbreak between 1980-1984

Between 1991-1993 it was recorded another outbreak, extended on a large area (approx 400000 hectares) but with low-middle infestations, only in the year 1992 the infestations were strong on approx. 13000 hectares (Simionescu, et al. 2001) (figure 5).



Figure 5. Spread of powerfull infestation with various species of Geometridae in the oak forests from Romania, the outbreak between 1991-1993

Between 1993-2006 the infestation had a weak-chronical character, with outbreak trend in the generation 2001/2002, punctiform manifested in some sessile oak forests in Buzau (Forest District Tisau, Forest District Parscov), which was relatively easy to stop by applying aerial treatments at the optimum time.

After the year 2006, infestations produced by the species of Geometridae increased in intensity, so, in generation 2006/2007, infestations with middle intensity identified in some areas like middle basin of Trotus, Strehaia etc. amounted to an area of 3900 hectares. It can

be considered the signal for beginning of the outbreak development that was to be conducted in other areas, between 2007-2010. Thus, in the fall of 2007, in most oaks forests in Carpathian hills of southern and south-eastern Muntenia (Arges, Dâmboviţa, Prahova, Buzau), there were strong flight of butterflies belonging to species of Geometridae. As a result, in the spring of 2008, in infested forests in these areas, there were partial defoliation (40-70%), manifested especially in sessile and pedunculate oak trees.

In generation 2008/2009, the outbreak had expanded both in surface and in intensity, including most of the deciduous forests in the respective area, sometimes, had recorded partial or total defoliation (figure 6), both on oak trees and in the mixed species(*Carpinus, Tilia , Acer, Prunus,* s.a.).



Figure 6. Partial and total defoliation caused by caterpillars of Geometridae in Forest District Cotmeana, 2009

In generation 2009/2010, infestations have expanded in area, but decreased abruptly in intensity due to the occurrence of biotic limitative factors (figure 7).



Figure 7. Spread of powerfull infestation with various species of Geometridae in the oak forests from Romania, the outbreak between 2008-2010

From the above it is observed that populations of various species of Geometridae from Romania had a cyclic evolution with a decadal perioadicitate nearly regular. This cyclicality of gradations is within the general tendency manifested at continental scale.

According to research performedat European level (Tenow et al., 2012), in each decade, a wave of broadleaf-defoliating winter moth (*O. brumata*) and other early-season geometrids outbreaks travelled across Europe. On average, the waves moved unidirecionally ESE-WNW. When one wave reached the Atlantic coast after 9-10 years, the next one started

in East Europe to travel the same c. 3000 km distance. The average wave speed and wavelenght was 330 km/year and 3135 km, respectively, the high speed being incongruous with sedentary geometrids populations.

# 3. OUTBREAK CHARACTERISTICS BETWEEN 2007-2010

## **3.1. Site conditions and forest stand characteristics**

Forest stands from Romanian Plain and Carpathian hills south and southeast where the species of Geometridae had developed mass multiplication between 2007-2010, belong to two major phytoclimatic area (\*\*\*, 1960), namely, the vegetation area of hills and plateaus, subarea of sessile oak and lowland forest vegetation zone, subarea of pedunculate oaks (figure 8).

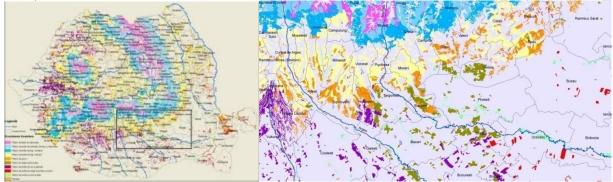


Figure 8. Map of forests from Romanian Plain and Carpathian hills of southern and southeastern Muntenia which developed outbreak between 2007-2010. (Source: \*\*\*, 2008).

Generally, the specific composition of Geometridae, established in the adult stage, butterflies captured by rings of glue, in those areas was as follows: *Opheroptera brumata* - 90 %, *Erannis defoliaria* – 4 %, *E. aurantiaria* - 3 %, *Alsophila aescularia* – 2 % and other species - 1 % (*Erannis marginaria*, *Phigalia pedaria*, *Colotois pennaria* etc.).

An analysis of forest stands structure in that region on groups of forest formations infested with these species of Geometridae, showed that the highest weight had the forest stands located in sessile oak subarea (70.6%) and only 29.4 % of total area of these forest stands were located in pedunculate oak subarea.

Grouping of the infested forest stands on types of forest formations, showed that the most preferred were mixed stands of sessile oak or pedunculate oak with various deciduous, followed by sessile oak-beech, then sessile oak-pedunculate oak and finally pure stands of sessile oak or pedunculate oak (figure 9).

Analele Universității din Craiova, seria Agricultură – Montanologie – Cadastru (Annals of the University of Craiova - Agriculture, Montanology, Cadastre Series) Vol. XLIV 2014

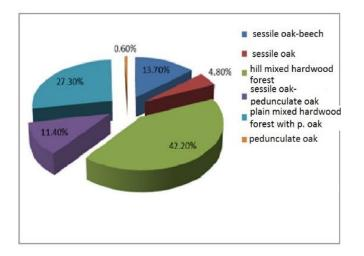
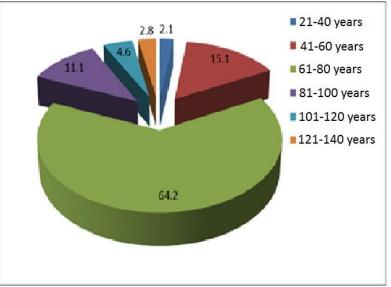


Figure 9. The percentage of area of infested forest stands in relation to the types of forest formations

Grouping by age classes of infested forest stands, shown in figure 10, showed that mature stands, between 40-80 years were most attacked by the caterpillars of species of Geometridae.





#### **3.2.** Evolution trend of populations

Grouping infested forest stands depending on composition, age, altitude, relief units etc. revealed the trend of the time evolution of outbreak, in relation to these characteristics.

In mixed forest stands, where the basic species was *Quercus petraea* or *Quercus robur*, located on plateaus or in the upper southern slopes, the evolution trend of infestation intensity differs greatly from that recorded for pure stands of oaks or of mixed but in which mixture species are predominant (figure 11).

Thus, in mixed stands, where the predominant species in composition were *Quercus robur* or *Quercus petraea*, and, in 2008, the intensity of infestation was below 25%, in the next

generation (2009), reinfestion intensity was multiplied by a parabola degree 2, leading to an intensity of about 10 times higher than in the previous generation.

In mixed stands of oaks, but in which composition had higher share other deciduous species, in 2008, the intensity of infestation was higher (5-80%) compared with mixed stands of oaks in which the oak species had dominated in composition. However, the intensity of reinfection has evolved after a right, with a relatively small gradient, in the next generation (2009), leading to multiplier coefficients of infestation intensity only 1-3 times higher than in the previous generation.

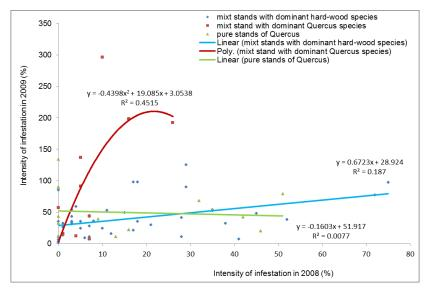


Figure 11. Infestation intensity with species of Geometridae in forest stands with different compositions (Forest District Gaesti 2008-2009).

In pure forest stands of pedunculate oak or sessile oak, the trend in infestation intensity from generation 2008 to the next generation (2009) followed a slightly decreasing right, which explains the less favorable character of pure forest stands of oaks for mass multiplication of species of Geometridae.

The trend of evolution of infestation intensity was varied different in terms of forest stands age (Figure 12). In older forest stands (over 80 years), the trend of variation of reinfestation intensity from generation 2009 was followed a 2 degree upward parabola, leading to the intensity of infestation in 2008 over 30%, the population multiply 3-4 times in the next generation (2009). In mature forest stands (40-80 years), the trend of evolution in reinfestation intensity followed an exponential curve, which led to the multiplication of 1-3 times higher than in the previous generation. In young forest stands (20-40 years), trend of reinfestation intensity followed a downward grade 2 parabola, which indicates that these forest stands are less favorable for mass breeding of species of Geometridae

Analele Universității din Craiova, seria Agricultură – Montanologie – Cadastru (Annals of the University of Craiova - Agriculture, Montanology, Cadastre Series) Vol. XLIV 2014

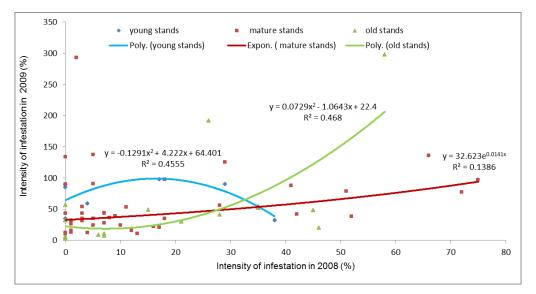


Figure 12. Infestation intensity with species of Geometridae in forest stands with different ages (Forest District Gaesti 2008-2009)

During outbreak, populations of caterpillars have evolved and manifested differently from one forest to another, depending on the state of forest ecosystems infested and other factors. Such a development can be observed in figure 13 where are shown fluctuations of Geometridae populations in forest Glâmboc, Forest District Cotmeana, 2007-2010.

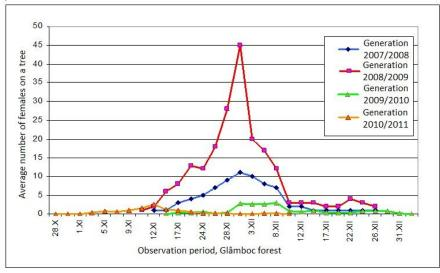


Figure 13. Evolution of catches of female butterflies on rings of glue, between 2007 - 2010, Glâmboc forest, Forest District Cotmeana, Arges

In the presented example are distinguished gradation phases by: release phase (2007/2008 generation), eruption (2008/2009) crisis (2009/2010) and latent phase (2010/2011). Generally, in the first phases of gradation (innocuous and release phases), attacks were uneven surface, islander manifesting, usually to dominant oaks trees, situated on sunny slopes. Defoliation recorded in spring 2008 showed an islander manifesting and reached an average of 40-70% intensity.

In the eruption phase (generation 2008/2009), the attacks were uniform both in surface and intensity, have recorded growth coefficients of population higher than unit (15-20), when the infestations were lower in 2007/2008 and smaller (4-5), when the infestations were larger in 2007/2008. The relationship between the rate of increase in intensity of infestations in generation 2008/2009 and the level of infestations in generation 2007/2008 were the type of power ( $y = ax^b$ ) (figure 14).

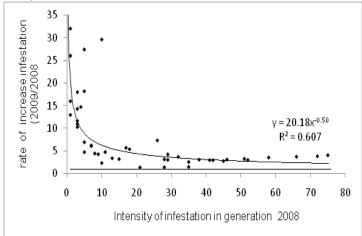


Figure 14. The relationship between the rate of increase in intensity of infestation in generation (n + 1) and the intensity of infestation in generation n (n=2008). Forest District Cotmeana, Arges

In generation 2009/2010 the infestation declined both in area and intensity, activity of parasitoids have been intensified and defoliation were very low. In november/december 2010, female flight was low, so that in generation 2010/2011 the population entered in latent phase.

# CONCLUSIONS

The populations of different species of Geometridae from Romania have a cyclic evolution with a nearly regular decadal periodicity. This cyclicality of outbreaks is within general tendency manifested at continental scale.

At European level, outbreaks developed by species of Geometridae propagates through space as cyclical waves which crossing Europe from east-southeast to west-northwest. Thus, a wave that starts from an initial outbreak, southeastern Europe, reaches the Atlantic coast after 9-10 years (approx. 3000 km), they again form a new outbreak in east-southeast and so the cycle is repeated relatively regularly.

The cyclical and decadal variations, more or less regular, registered in Romania over the 50 years, fall in this general trend and explain the great diversity of local conditions, specific to national forest fund.

## BIBLIOGRAPHY

1. Arsenescu M., Fratian Al., Iliescu Gh., PopescuT., Simionescu A., 1966 - Starea fitosanitara a padurilor din RSR in perioada 1954 - 1964. Ed. Agro-Silvica, Bucuresti, 200 p.

2. Dissescu G., 1967 - Cercetari privind stabilirea unor metode noi de determinare a elementelor de prognoza la cotarii stejarului. Centrul de Documentare Tehnica pentru Economia Forestiera, Bucuresti, 253 p.

3. Simionescu A., 2012 - Cotari din sudul Romaniei. Editura Musatinii, Suceava, ISBN 978-973-1974-90-3, 188 p.

4. Simionescu A., Nitescu C., Vladescu D., Vladuleasa A., 1992 - Starea fitosanitară a pădurilor și culturilor forestiere din RSR în perioada 1976-1985. Ed. Inter-Media, Bucuresti, 309 p.

5. Simionescu, A., Mihalciuc, V., Lupu, D., Vlăduleasa, A., Badea, O., Fulicea, T., 2001 - Starea de sănătate a pădurilor din România în intervalul 1986-2000. Ed. Muşatinii, Suceava, ISBN 973-8122-05-08, 934 p.

6. Ştefănescu M., Niţescu C., Simionescu A., Iliescu Gh., 1980 - Starea fitosanitară a pădurilor şi culturilor forestiere din România în perioada 1965-1975. Ed. Ceres, Bucureşti, 524 p.

7. Tomescu R., Neţoiu C., 2006 - Control of the broad leave's mains defoliators in Romania in 2005.Proceedings of IUFRO Working Party 7.03.10 Workshop on " Methodology of Forest Insect and Disease Survey in Central Europe", (CD), Federal Research & Training Centre for Forests, Natural Hazards & Landscape, Gmunden - Austria, 11-14 sept..

8. Tenow, O., Nilssen, A. C., Bylund, H., Pettersson, R., Battisti, A., Bohn, U., Caroulle, F., Ciornei, C., Csóka, G., Delb, H., De Prins, W., Glavendekić, M., Gninenko, Y. I., Hrašovec, B., Matošević, D., Meshkova, V., Moraal, L., Netoiu, C., Pajares, J., Rubtsov, V., Tomescu, R., Utkina, I., 2013 - Geometrid outbreak waves travel across Europe. British Ecological Society, Journal of Animal Ecology, vol.82, Issue 1,p: 84–95. doi: 10.1111/j.1365-2656.2012.02023.x

9. \*\*\*,1960 - Monografia Geografică a RPR, București.

10. \*\*\*, 2008 - Map of forests on ecosystem units – Forest Research Institute (ICAS)